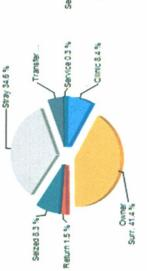


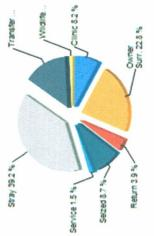
Shelter Statistics - Intake

Start Date: October 01, 2018 End Date: October 31, 2018

our shelter's data	11 organizations)	Cat Other	year+		8,733 13,750 334		4,674 4,635 153	10,918 2.	1,698	1,976 3,432 1,326		25,422 20,258 1,769		0 0 1,893	53.731 45.311 8.067
does not include your shelter's data	United States (2621 organizations)	Dog	ır year+ < year		7,092 22,581 8,		4,617	13,405	3,599	8,557	150 956	22,593	9,685	0 0	63.412
		Other	< year		3 7,0		0 2,651	9 6,883	2 1,297	18 2,377	0	0 9,596	0 9,893	10	39 32.847
does not include your shelter's data	Alabama (57 organizations)	Cat	< year year+		43 61		80 39	491 324	12 9	48 23	0 0	352 216	46 9	0 0	1.029 620
does not incl	Alabama	Dog	< year year+		57 260		64 165	539 359	15 23	34 220	1 2	336 533	93 84	0	1.082 1.386
		Other	year+		2 0		0 0	0 6	0 0	0	0	91 0	0 0	0 0	100 0
	Your Shelter	Cat	< year		15 0		0 0	12 5	1 0	1 0	0 0	82 1	0 0	0 0	9 96
		al Dog	< year year+		0		0	4	0	0	0	2	0	0	al 9
	USAL34	Russell County Phenix City Animal Shelter	Shelter	Intakes That were:	Previously Altered	Totals by Intake	Clinic	Owner Surrender	Return	Seized	Service	Stray	Transfer	Wildlife	Total







Earliest entry: 10/1/2018 Latest entry: 10/31/2018

Run Date: 11/9/2018 2:58:53 PM

Daily Use Date: 10/30/2009



Shelter Statistics - Outcome

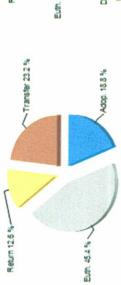
Start Date: October 01, 2018 End Date: October 31, 2018

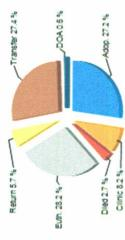
							does not inc	does not include your shelter's data	Iter's data			does not inc	does not include your shelter's data	Iter's data	
USAL34		>	Your Shelter				Alabama	Alabama (57 organizations)	ations)		U	ited States	United States (2621 organizations)	anizations)	
Russell County Phenix City Animal Shelter	Dog	D	Cat	ıt.	Other	Dog	מ	Cat	1	Other	Dog		Cat	4	Other
	< year	year+	< year	year+		< year	year+	< year	year+		< year	year+	< year	year+	
Person															
A) Have Email Address	5	20	0	2	0	237	437	310	128	10	18,552	27,488	34,297	16,781	2,891
B) Have Phone Number	7	49	—	00	0	335	712	434	201	19	23,210	44,426	42,607	25,088	4,200
C) Have ZipCode	7	48	_	00	0	328	969	431	199	19	23,030	43,818	42,033	24,382	4,121
Totals by Outcome															
Adoption	5	27	-	9	0	262	359	355	157	15	18,808	26,839	36,530	17,288	3,557
Clinic	0	0	0	0	0	63	165	78	39	0	2,750	4,696	4,695	4,505	144
Died	0	0	0	0	0	24	24	29	7	-	374	448	2,287	994	248
DOA	0	0	0	0	0	~	0	~	0	0	99	1,112	102	1,276	693
Euthanasia	2	13	0	79	0	176	261	447	303	2	1,740	9,772	6,956	12,038	1,543
Missing	0	0	0	0	0	-	4	2	0	_	17	29	20	86	32
Return To Owner	2	22	0	2	0	26	201	4	9	4	1,638	13,099	785	2,202	232
Service	0	0	0	0	0	-	4	0	0	0	143	397	1,015	1,937	44
Transfer	2	28	0	18	0	099	366	93	37	က	5,633	8,655	4,808	4,400	1,739
Wildlife	0	0	0	0	0	0	0	0	0	11	0	0	0	0	675
Total	11	06	-	105	0	1,214	1,384	1,039	549	40	31,159	65,077	57,248	44,738	8,907

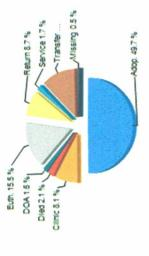
Daily Use Date: 10/30/2009 Run Date: 11/9/2018 2:58:53 PM

Run Date: 11/9/2018 2:58:53 PM

Daily Use Date: 10/30/2009







Earliest entry: 10/1/2018 Latest entry: 10/31/2018

Russell County/Phenix City Animal Shelter

DEPOSITED REVENUE

October 1, 2018 - October 31, 2018

ADOPTION	\$3,060.00
ADMIN FEE	\$420.00
DONATION	\$25.00
IMPOUND/INTAKE	\$625.00
RABIES	
RESTITUTION (Phenix City Cases)	
RESTITUTION (Russell County Cases)	
Received from Russell County	
Due from Russell County	

GRAND TOTAL \$4,130.00

Monthly Shelter Operational Cost \$16,181.00

I do affirm that the information provided is true and correct this <u>01</u> November 2018

Raymond J. Smith, Chief of Police