

## Shelter Statistics - Intake

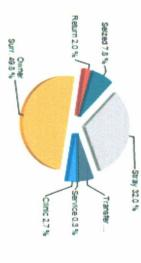
Start Date: April 01, 2019 End Date: April 30, 2019

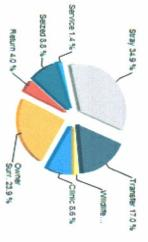
does not include your shelter's data

obes not include your shelter's data

USAL34		<b>*</b>	Your Shelter				Alabama	(57 organi	zations)		c.	United States (2660 organizations)	(2660 ora	anizations	
Russell County Phenix City Animal	Dog		Cat		Other	Dog	ŭ	Cat	7	Other	Dog	Õ	Cat		Other
Shelter	< year	year+	< year	year+		< year	year+	< year	year+		< year	< year year+ < year year+	< year	year+	
Intakes That were:															
Previously Altered	0	10	0	2	0	56	217	20	96	0	7,044	23,200		15,454	296
Totals by Intake															
Clinic	0	0	0	0	0	22	38		19	0	2,983	5,491	2,753	4,476	_
Owner Surrender	c,	13	12	14	0	771	394		281	(J)	7,752	12,950	9,521	11,564	2,4
Return	0	0	0	0	0	9	36		16	_	1,223	3,610	579	1,869	_
Seized	0	5	0	0	0	58	114		40	32	2,239	7,841	1,361	3,538	
Service	0	0	0	0	0	0	5		0	0	140	977	334	1,006	
Stray	10	54	w	45	0	321	446		188	0	8,563	19,599	18,036	16,653	1,6
Transfer	0	0	0	0	0	76	59		17	_	10,395	9,055	6,646	5,100	6.3
Wildlife	0	0	0	0	0	0	0	0	0	S	0	0	0	0	2,750
Total	15	72	15	59	0	1.257	1.092	242	561	44	33,295	59,523	39.230	44.206	8,7







Earliest entry: 4/1/2019 Latest entry: 4/30/2019



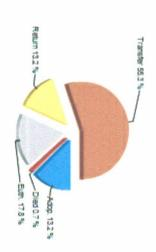
## Shelter Statistics - Outcome

Start Date: April 01, 2019 End Date: April 30, 2019

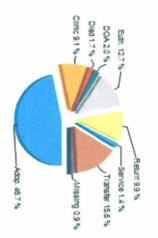
does not include your shelter's data

does not include your shelter's data

USAL34		<b>*</b>	Your Sheller				Δlahama	Alabama (57 organizations)	zations)		_	nited States	(2660 ora	anizations)	
Russell County Phenix City Animal	Dog		Cat		Other	Dog	-	Cat		Other	D.	Dog Cat	C <sub>B</sub>		Other
Shelter	< year year+	year+	< year year+	year+		< year	year+	< year	year+		< year	< year year+ < year year+	< year	year+	
Person															
A) Have Email Address	5	7	ω	2	0	189	268	156	132	2	18,503	26,203	11,608	17,039	2,3
B) Have Phone Number	9	24	ω	4	0	269	459	232	196	ω	23,050	42,449	15,152	24,405	3,9
C) Have ZipCode	9	24	ω	4	0	273	462	228	198	ω	22,901	42,018	14,971	23,885	3,00
Totals by Outcome															
Adoption	4	9	w	4	0	244	302	212	170	2	18,915	24,898	12,144	17,677	2,90
Clinic	0	0	0	0	0	22	38	17	20	0	2,796	5,101	2,584	4,390	<u></u>
Died	0	0	0	_	0	15	9	Ch.	00		356	313	1,219	599	2
DOA	0	0	0	0	0	0	_	0	0	0	69	1,100	88	1,217	00
Euthanasia	0	7	0	20	0	202	289	144	230	00	1,111	7,581	2,232	8,165	1,7
Missing	0	0	0	0	0	0	_	0	_	0	1	105	14	97	
Return To Owner	5	15	0	0	0	13	129	4	7	_	1,365	12,668	340	1,654	_
Service	0	0	0	0	0	0	5	0	w	0	82	377	313	1,449	
Transfer	w	33	12	36	0	681	309	74	52	13	5,994	7,967	4,473	5,853	1,3
Wildlife	0	0	0	0	0	0	0	0	0	16	0	0	0	0	1,198
Total	12	64	15	61	0	1,177	1,083	456	491	41	30,699	60,110	23,407	41,101	8,6







Earliest entry: 4/1/2019 Latest entry: 4/30/2019

> Daily Use Date: 10/30/2009 Run Date: 5/8/2019 1:47:14 PM

## **Russell County/Phenix City Animal Shelter**

## DEPOSITED REVENUE April 1, 2019 - April 30, 2019

ADOPTION	\$1,700.00
ADMIN FEE	\$230.00
DONATION	\$135.50
IMPOUND/INTAKE	\$500.00
RABIES	\$20.00
RESTITUTION (Phenix City Cases)	
RESTITUTION (Russell County Cases)	
Received from Russell County	
Due from Russell County	

**GRAND TOTAL** \$2,585.50

Monthly Shelter Operational Cost \$16,181.00

I do affirm that the information provided is true and correct this 30 April 2019

Raymond J. Smith, Chief of Police