


Shelter Statistics - Intake

Start Date: March 01, 2020 End Date: March 31, 2020

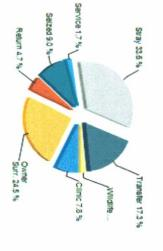
obes not include your shelter's data

does not include your snetter's data

USAL34		4	Your Shelter				Alabama (32 organiz	ations)		בי	United States (1506 organizations	(1506 ora	anizations)	_
Russell County Phenix City Animal	Dog		Cat		Other	Dog	9	Cat		Other	Dog	9	Cat		Other
Shelter	< year ye	year+	< year	year+		< year	year+	< year	year+		< year	< year year+ < year year+	< year	year+	
Intakes That were:															
Previously Altered	0	9	0	2	0	84	190	57	70	0	5,731	17,292	4,351	11,856	201
Totals by Intake -															
Clinic	0	0	0	0	0	29	29	39	23	0	1,874	3,062	2,015	2,944	
Owner Surrender	12	15	_	4	0	495	232	136	121	0	6,303	10,108	4,887	8,075	1.9
Return	0	0	0	0	0	14	29	S	=	0	1,006	2,910	559	1,393	
Seized	0	0	0	0	0	82	103	=	31	9	1,766	6,020	571	2,253	9
Service	0	0	0	0	0	0	0	0	0	0	96	839	232	925	
Stray	00	4	4	16	0	391	376	98	94	_	7,552	16,214	7,188	10,636	1,3
Transfer	0	0	0	0	0	137	66	24	3	_	8,000	7,329	3,092	3,591	_
Wildlife	0	0	0	0	0	0	0	0	0	=	0	0	0	0	1,935
Total	20	56	5	20	0	1,148	835	313	295	22	26,597	46,482	18,544	29,817	6,5







Earliest entry: 3/2/2020 Latest entry: 3/31/2020



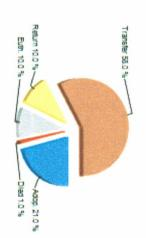
Shelter Statistics - Outcome

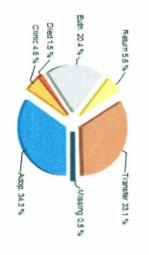
Start Date: March 01, 2020 End Date: March 31, 2020

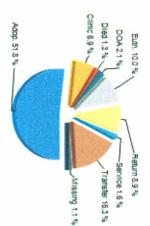
obes not include your sheller's data

does not include your sheder's data

USAL34		×	Your Shelter				Alabama (:	32 organiz	ations)		C .	United States (1506 organizations)	(1506 ora)	anizations)	_
Russell County Phenix City Animal	Dog		Cat		Other	Dog	9	Cat		Other	Dog	9	Cat		Other
Shelter	< year year+		< year year+	уеаг+		< year	year+	< year year+ < year year+	уеаг+		< year	< year year+ < year year+	< year	year+	
Person															
A) Have Email Address	9	10	0	0	0	266	239	148	124	ω	18,453	25,226	11,811	17,724	2,1:
B) Have Phone Number	12	19	0	0	0	334	406	192	183	10	21,574	37,266	14,423	23,349	2,90
C) Have ZipCode	12	19	0	0	0	341	418	190	182	10	21,456	36,985	14,210	22,708	2,81
Totals by Outcome															
Adoption	=	10	0	0	0	296	281	155	153	9	18,608	24,382	11,948	18,213	2,49
Clinic	0	0	0	0	0	29	29	39	23	0	1,854	3,032	2,058	3,149	N
Died	0		0	0	0	21	7	9	_	0	304	280	490	574	27
DOA	0	0	0	0	0	0	0	0	0	0	63	1,014	70	1,120	00
Euthanasia	0	w	0	7	0	183	193	44	108	4	829	6,106	010	5,519	1,2
Missing	0	0	0	0	0	0	0	0	2	0	13	102	38	87	16
Return To Owner	_	9	0	0	0	22	116	0	7		1,158	10,125	266	1,302	-
Service	0	0	0	0	0	0	0	0	0	0	66	288	390	1,567	
Transfer	00	34	5	⇉	0	476	247	57	00	0	4,982	8,270	2,071	7,687	00
Wildlife	0	0	0	0	0	0	0	0	0	10	0	0	0	0	1,29
Total	20	57	5	-	0	1,027	873	304	375	24	27,877	53,599	18,149	39,218	7,318







Earliest entry: 3/2/2020 Latest entry: 3/31/2020

Daily Use Date: 10/30/2009 Run Date: 4/8/2020 10:21:38 AM

Russell County/Phenix City Animal Shelter

DEPOSITED REVENUE March 1, 2020 - March 31, 2020

ADOPTION	\$1,445.00
ADMIN FEE	\$200.00
DONATION	\$10.00
IMPOUND/INTAKE	\$225.00
RABIES	\$0.00
RESTITUTION (Phenix City Cases)	\$0.00
RESTITUTION (Russell County Cases)	\$0.00
Received from Russell County	
Due from Russell County	

GRAND TOTAL \$1,880.00

Monthly Shelter Operational Cost \$16,181.00

I do affirm that the information provided is true and correct this 31 March 2020

Raymond J. Smith, Chief of Police