
| C. Report of          | CONTRACT OF     |
|-----------------------|-----------------|
| -                     |                 |
| -                     | 100             |
| - 450                 |                 |
| - (1                  |                 |
|                       |                 |
| ×                     | COLUMN 1        |
| -                     |                 |
| O 10000               | 1000            |
| -                     |                 |
|                       | Constant of the |
| - 1                   | ~               |
|                       | <u> </u>        |
| 200                   | •               |
|                       |                 |
| and the second second |                 |
| a second              |                 |
|                       |                 |
| -                     | <i></i>         |
| -                     |                 |
| ·                     | 1000            |
|                       |                 |
|                       |                 |
|                       |                 |
|                       |                 |

## Shelter Statistics - Intake

Start Date: September 01, 2020 End Date: September 30, 2020

| Total  | Wildlife | Transfer | Stray  | Service | Seized | Return | Owner Surrender | Clinic | Totals by Intake | Previously Altered | Intakes That were: | oneller      | Russell County Phenix City Animal | USAL34                             |                                      |
|--------|----------|----------|--------|---------|--------|--------|-----------------|--------|------------------|--------------------|--------------------|--------------|-----------------------------------|------------------------------------|--------------------------------------|
| 12     | 0        | 0        | 4      | 0       | 0      |        | 7               | 0      |                  |                    |                    | < year       | D                                 |                                    |                                      |
| 6      |          |          | c,     |         |        |        | -               |        |                  |                    |                    | year+        | Dog                               |                                    |                                      |
| 65     | 0        | 0        | 1      | 0       | N      | 1      | 2               | 0      |                  | 5                  |                    | < year       |                                   | Your Shelter                       |                                      |
| 10     | 0        | 0        | 4      | 0       | 0      | 0      | Ø               | •      |                  | 0                  |                    | ar year+     | Cat                               | letter                             |                                      |
| 62     | 0        | 0        | 61     | 0       | 0      | 0      | -1              | 0      |                  | ω                  |                    | ar+          |                                   |                                    |                                      |
| 0      | 0        | 0        | 0      | 0       | 0      | 0      | 0               | 0      |                  | 0                  |                    |              | Other                             |                                    |                                      |
| 921    | 0        | 83       | 315    | 0       | 62     | 7      | 388             | 66     |                  | 111                |                    | < year year+ | Dog                               |                                    |                                      |
| 900    | 0        | 53       | 433    | 2       | 123    | 32     | 213             | 44     |                  | 207                |                    | year+        | 9                                 | Alabama (                          | does not incl                        |
| 1,024  | 0        | 13       | 442    | 0       | 42     | 00     | 407             | 112    |                  | 106                |                    | < year       | Cat                               | Alabama (32 organizations)         | does not include your shelter's data |
| 555    | 0        | ω        | 259    | 0       | 40     | 10     | 205             | 38     |                  | 72                 |                    | year+        |                                   | ations)                            | eteb s,                              |
| 27     | 15       | 0        | 00     | 0       | ω      | 0      | -1              | 0      |                  | -1                 |                    |              | Other                             |                                    |                                      |
| 24,124 | 0        | 7,954    | 6,504  | 132     | 1,771  | 796    | 5,012           | 1,955  |                  | 5,607              |                    | < year       | Dog                               | Un                                 |                                      |
| 45,424 | 0        | 7,310    | 15,186 | 894     | 6,011  | 2,472  | 9,369           | 4,182  |                  | 17,567             |                    | year+ < year | ų                                 | ited States                        | does not inv                         |
| 57,076 | 0        | 8,499    | 27,168 | 863     | 2,137  | 861    | 13,127          | 4,421  |                  | 10,030             |                    |              | Cat                               | United States (1453 organizations) | does not include your shelter's data |
| 35,846 | 0        | 2,863    | 13,909 | 1,456   | 2,680  | 1,300  | 8,709           | 4,929  |                  | 12,740             |                    | year+        | -+                                | anizations)                        | er's data                            |
| 7,484  | 2,530    | 286      | 1,307  | 102     | 1,041  | 91     | 2,038           | 89     |                  | 258                |                    |              | Other                             |                                    |                                      |





EMPOWERING ANIMAL WELFARE THROUGH DATA MANAGEMEI

Earliest entry: 9/1/2020 Latest entry: 9/30/2020

Daily Use Date: 10/30/2009 Run Date: 4/13/2021 1:44:00 PM

**PetP** sint

Shelter Statistics - Outcome

## End Date: September 30, 2020 Start Date: September 01, 2020

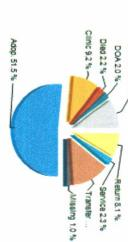
| End Date: September 30, 2020      |              |    |              |       |       |        | does not l | does not include your sheller's data | ers data |       |        | dbes not in                        | does not include your sheller's data | er"s data   |       |
|-----------------------------------|--------------|----|--------------|-------|-------|--------|------------|--------------------------------------|----------|-------|--------|------------------------------------|--------------------------------------|-------------|-------|
| USAL34                            |              | Yo | Your Shelter |       |       |        | Alabama    | Alabama (32 organizations)           | zations) |       | c,     | United States (1453 oroanizations) | (1453 ora                            | anizations) |       |
| Russell County Phenix City Animal | Dog          |    | Cat          | *     | Other | Dog    |            | Cat                                  | -        | Other | Dog    | 9                                  | Cat                                  | 4           | Other |
| oneller                           | < year year+ |    | < year       | year+ |       | < year | year+      | < year                               | year+    |       | < year | уеаг+                              | < year                               | year+       |       |
| Person                            |              |    |              |       |       |        |            |                                      |          |       |        |                                    |                                      |             |       |
| A) Have Email Address             | ω            | 11 | 5            | 6     | 0     | 258    | 244        | 339                                  | 118      | 0     | 14,495 | 20,883                             | 33,882                               | 15,257      | 2,026 |
| B) Have Phone Number              | 4            | 20 | 6            | 10    | 0     | 309    | 386        | 409                                  | 163      | 6     | 17,201 | 32,031                             | 39,678                               | 20,743      | 2,849 |
| C) Have ZipCode                   | 4            | 19 | 6            | 10    | 0     | 321    | 392        | 409                                  | 161      | ω     | 17,095 | 31,774                             | 39,192                               | 20,161      | 2,778 |
| Totals by Outcome                 |              |    |              |       |       |        |            |                                      |          |       |        |                                    |                                      |             |       |
| Adoption                          | 4            | 9  | 6            | 00    | 0     | 231    | 246        | 300                                  | 119      | 0     | 14,132 | 18,571                             | 34,276                               | 13,863      | 2,346 |
| Clinic                            | 0            | 0  | 0            | 0     | 0     | 65     | 44         | 111                                  | 38       | 0     | 1,913  | 3,953                              | 4,329                                | 4,677       | 67    |
| Died                              | 0            | 0  | 0            | 0     | 0     | 5      |            | 35                                   | 7        | -     | 194    | 243                                | 2,074                                | 731         | 248   |
| DOA                               | 0            | 0  | 0            | 0     | 0     | -      | 0          | 0                                    | 0        | 0     | 59     | 931                                | 119                                  | 1,199       | 806   |
| Euthanasia                        | 0            | 7  | 0            | 21    | 0     | 102    | 142        | 321                                  | 191      | -     | 419    | 4,574                              | 3,647                                | 6,618       | 1,286 |
| Missing                           | 0            | 0  | 0            | 0     | 0     | 0      | 0          | 2                                    | 0        | 0     | 00     | 35                                 | 37                                   | 88          | 7     |
| Return To Owner                   | 0            | 11 | 0            | 2     | 0     | 28     | 109        | 2                                    | 6        | თ     | 1,207  | 9,698                              | 537                                  | 1,531       | 169   |
| Service                           | 0            | 0  | 0            | 0     | 0     | 0      | 0          | 0                                    | 0        | 0     | 74     | 342                                | 1,165                                | 2,038       | 24    |
| Transfer                          | 4            | 34 | -            | 23    | 0     | 402    | 289        | 92                                   | 65       | -     | 4,306  | 6,620                              | 5,902                                | 4,436       | 709   |

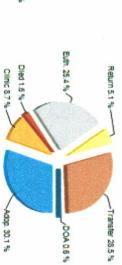
|                          |        | Wildlife | Transfer | Service | Return To Owner | Missing | Euthanasia | DOA   | Died  | Clinic |  |
|--------------------------|--------|----------|----------|---------|-----------------|---------|------------|-------|-------|--------|--|
|                          | Total  |          |          |         |                 |         |            |       |       |        |  |
|                          | 00     | 0        | 4        | 0       | 0               | 0       | 0          | 0     | 0     | 0      |  |
|                          | 61     | 0        | 34       | 0       | 11              | 0       | 7          | 0     | 0     | 0      |  |
| Ţ                        | 7      | 0        | -        | 0       | 0               | 0       | 0          | 0     | 0     | 0      |  |
| ransfer 47.7 %           | 54     | 0        | 23       | 0       | 2               | 0       | 24         | 0     | 0     | 0      |  |
|                          | 0      | 0        | 0        | 0       | 0               | 0       | 0          | 0     | 0     | 0      |  |
| Return 5                 | 834    | 0        | 402      | 0       | 28              | 0       | 102        | -1    | 5     | 65     |  |
| Return 5.1 %             | 831    | 0        | 289      | 0       | 109             | 0       | 142        | 0     |       | 44     |  |
|                          | 863    | 0        | 92       | 0       | 2               | 2       | 321        | 0     | 35    | 111    |  |
| Transfer 28.5 %          | 426    | 0        | 65       | 0       | 6               | 0       | 191        | 0     | 7     | 38     |  |
| *                        | 23     | 14       | -        | 0       | 0               | 0       |            | 0     | -     | 0      |  |
| DIAN 2                   | 22,312 | 0        | 4,306    | 74      | 1,207           | 00      | 419        | 59    | 194   | 1,913  |  |
| Euth 10.2 %<br>DOA 2.0 % | 44,967 | 0        | 6,620    | 342     | 9,698           | 35      | 4,574      | 931   | 243   | 3,953  |  |
| -<br>-                   | 52,086 | 0        | 5,902    | 1,165   | 537             | 37      | 3,647      | 119   | 2,074 | 4,329  |  |
| Return 8.1 %             | 35,181 | 0        | 4,436    | 2,038   | 1,531           | 80      | 6,618      | 1,199 | 731   | 4,677  |  |
| 5<br>2<br>2              | 7,136  | 1,372    | 709      | 24      | 169             | 7       | 1,286      | 908   | 248   | 67     |  |




Daily Use Date: 10/30/2009 Run Date: 4/13/2021 1:44:00 PM

Latest entry: 9/30/2020 Earliest entry: 9/1/2020









Return 10.0 %

Euth. 21.5 % --



## Russell County/Phenix City Animal Shelter DEPOSITED REVENUE September 1, 2020 - September 30, 2020

| ADOPTION                           | \$2,465.00 |
|------------------------------------|------------|
| ADMIN FEE                          | \$290.00   |
| DONATION                           | \$186.00   |
| IMPOUND/INTAKE                     | \$200.00   |
| RABIES                             | \$0.00     |
| RESTITUTION (Phenix City Cases)    | \$0.00     |
| RESTITUTION (Russell County Cases) | \$0.00     |
|                                    |            |
| Received from Russell County       |            |
| Due from Russell County            |            |

## **GRAND TOTAL**

\$3,141.00

Monthly Shelter Operational Cost \$16,181.00

I do affirm that the information provided is true and correct this <u>30</u> September 2020

12/Smth

Raymond J. Smith, Chief of Police